46,174 SF LAND PARCEL WITH POTENTIAL EXPANSION

PRIME KEARNY MESA LOCATION | BUILD-TO-SUIT

4285 RUFFIN ROAD | SAN DIEGO, CA 92123



23,544 SF CONCEPTUAL BUILD-TO-SUIT

FOR LEASE

4285 RUFFIN ROAD SAN DIEGO, CA 92123

- 46,174 SF lot (1.06 acres)
- Plans for 23,544 SF build-to-suit industrial building
- APN: 369-183-11
- 207' frontage on Ruffin Road with three curb cuts
- Prominent monument signage
- Zoning: IL-2-1 (allows for R&D, industrial and office uses)
- Please contact broker for lease rate

THE LOCATION

A highly-visible corner lot at a signalized intersection of Ruffin Road and Ridgehaven Court just one block south of Balboa Avenue, a main Kearny Mesa corridor.





BUILD-TO-SUIT DEVELOPMENT OPPORTUNITY IN THE HEART OF KEARNY MESA



IL-2-1 ZONING

 $(\mathbf{\Phi})$

IL-2-1 allows a mix of light industrial and office uses with limited commercial. The purpose of the IL zones is to provide for a wide range of manufacturing and distribution activities. The development standards of this zone are intended to encourage sound industrial development by providing an attractive environment free from adverse impacts associated with some heavy industrial uses. The IL zones are intended to permit a range of uses, including nonindustrial uses in some instances.

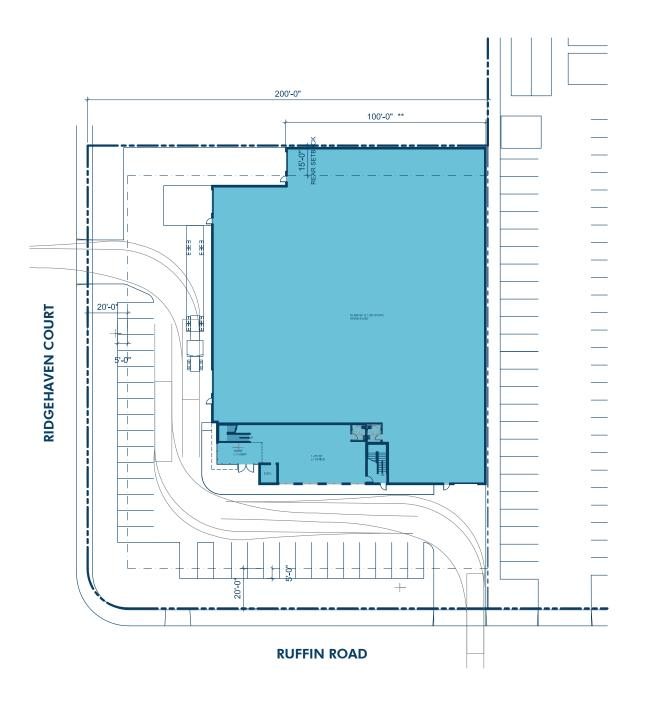
CLICK FOR CITY OF SAN DIEGO WEBSITE | OFFICIAL ZONING MAP DIVISIONS: INDUSTRIAL BASE ZONES

CLICK FOR SAN DIEGO MUNICIPAL CODE INDUSTRIAL BASE ZONES

4285 RUFFIN ROAD SAN DIEGO, CA 92123

23,544 SF BUILD-TO-SUIT INDUSTRIAL BUILDING

- **46,174 SF CORNER LOT (1.06 ACRES)**
- 207' FRONTAGE ON RUFFIN ROAD
- THREE CURB CUTS
- PROMINENT MONUMENT SIGNAGE
- ZONING: IL-2-1 (ALLOWS FOR R&D, INDUSTRIAL & OFFICE USES)

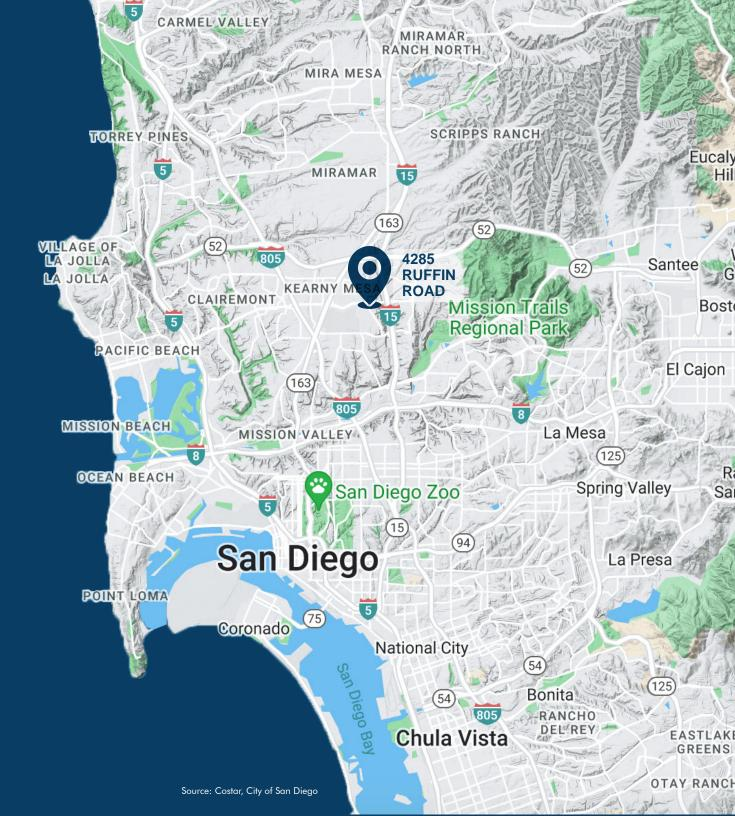


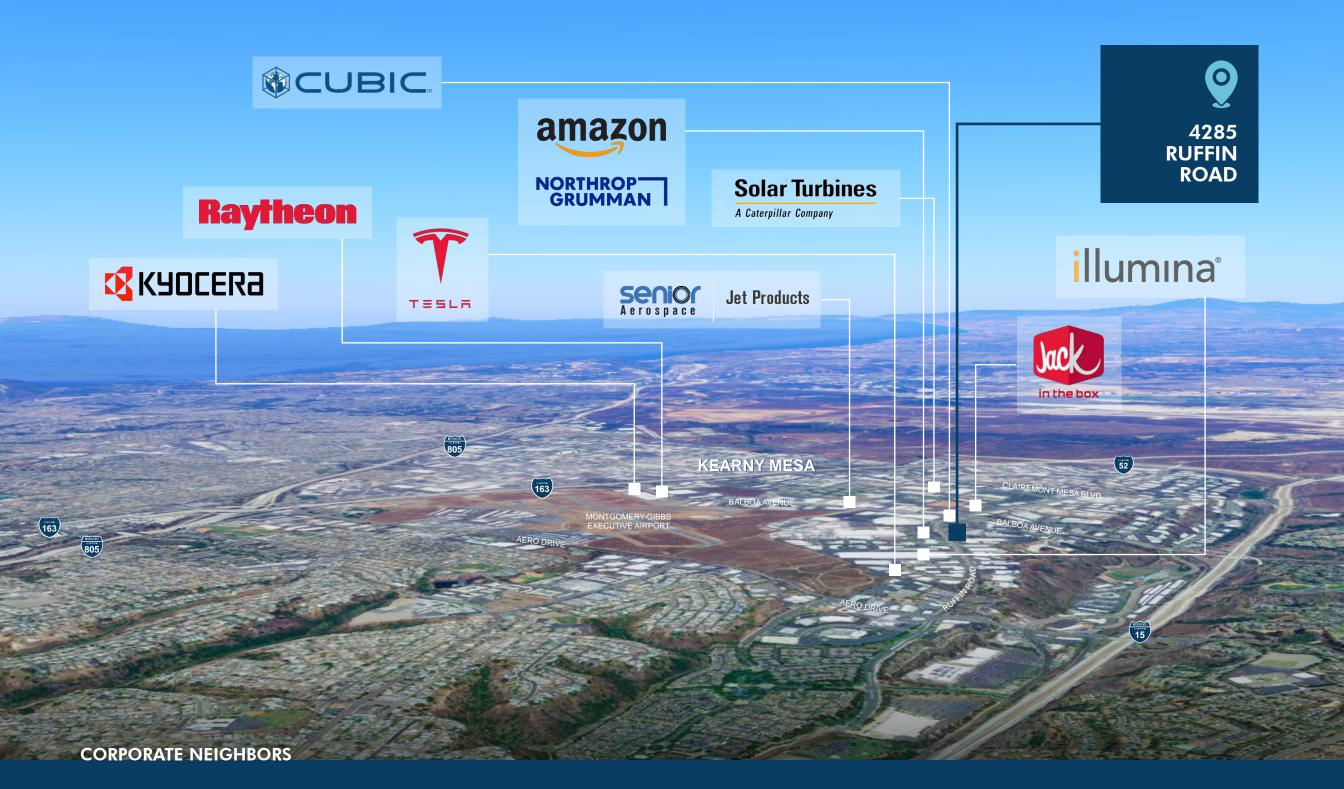
KEARNY MESA | THE CENTER OF SAN DIEGO

Kearny Mesa is known as a diverse employment area with leading companies and quality jobs that connect the region to the global economy. Office and industrial space in the Kearny Mesa submarket exceeds 22.9 million square feet. 4285 Ruffin Road is located amongst well-known headquarters for companies such as Cubic, Kyocera, Solar Turbines (Caterpillar), Tesla, Illumina, Raytheon, Amazon, Northrup Grumman, Senior Aerospace Jet Products, Jack In The Box, and a number of other organizations who offer prospective tenants and buyer occupants locational credibility and geographical desirability. Historically major industries have included insurance companies, defense contractors and financial services; however, the region's magnetic appeal has continued to attract companies in more industries and sectors – 65% of San Diego's jobs are within a 10-mile radius.

The property is strategically located where employers can attract talent with minimal commute time due to proximity to housing options. Due to the centrality of the Kearny Mesa submarket, it appeals to occupants of all industries – financial services, logistics, department of defense operators, manufacturing and service companies who have a need for county wide-access.









23,544 SF INDUSTRIAL BUILD-TO-SUIT | 1.06 ACRES CORNER LOT | ADDITIONAL EXPANSION LAND AVAILABLE | ZONED IL-2-1

46,174 SF LAND PARCEL WITH POTENTIAL EXPANSION

PRIME KEARNY MESA LOCATION | BUILD-TO-SUIT

4285 RUFFIN ROAD | SAN DIEGO, CA 92123

For information or to tour the property, please contact:

BRENT BOHLKEN Senior Vice President / Principal

t 858.395.8053 bbohlken@lee-associates.com CA RE Lic. #01022607

> PAUL BRITVAR Vice President

t 858.230.1166 pbritvar@lee-associates.com CA RE Lic. #01949354



COMMERCIAL REAL ESTATE SERVICES

23,544 SF CONCEPTUAL BUILD-TO-SUIT

All information furnished regarding property for sale, rental or financing is from sources deemed reliable, but no warranty or representation is made to the accuracy thereof and same is submitted subject to error, omissions, change of price, rental or other conditions prior to sale, lease or financing or withdrawal without notice. No liability of any kind is to be imposed on the broker herein.